# Ideal for Medical Office .75 ac | 1 mile from Mall of Millenia 4740 Timarron Dr, Orlando, FL 32839





#### Southeast Commercial—FL

1341 Bedford Dr, Suite A Baytree Corporate Park Melbourne, FL 32940 www.SoutheastCommercial-FL.com

#### **Carol Bauman**


## **OVERVIEW**

#### SITE HIGHLIGHTS

- +/- .75 ac
- Pad ready with utilities to site
- Off site retention
- Across from Millenia Plaza with convenient shopping and restaurants
- Timarron Dr has access from Millenia Dr and John Young Parkway giving this site multiple access points
- I-4 less than 1 mile from site
- Over 1,500 multifamily units within 1 mile of site
- Price: \$750,000

#### **LOCATION HIGHLIGHTS**

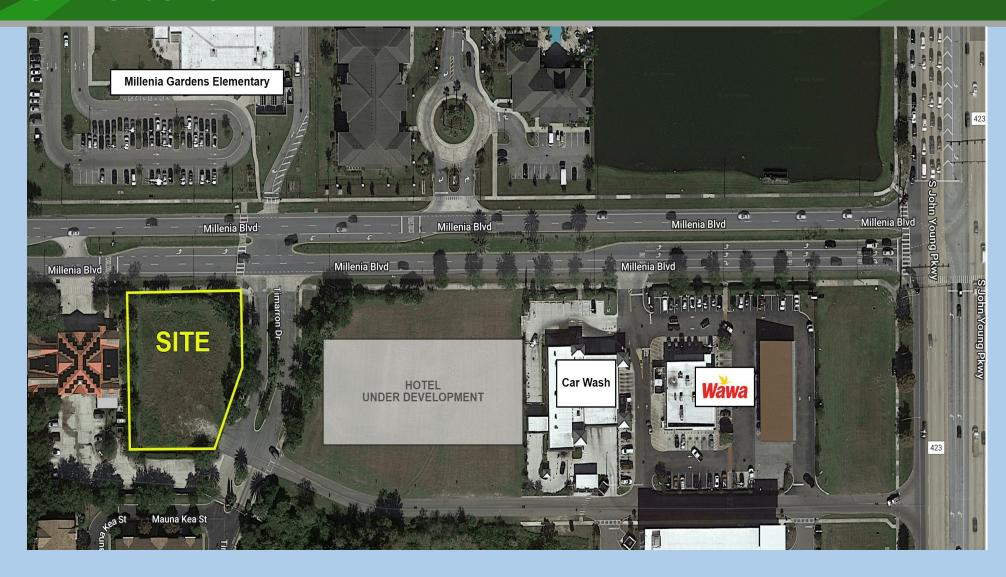
- High density of multifamily, retail and office space
- Convenient to major arterial roads with high traffic counts
- 4 1/2 miles from Orlando Health Hospital, Winnie Palmer for Women and Babies and Arnold Palmer Childrens Hospital





Southeast Commercial—FL 1341 Bedford Dr, Suite A Baytree Corporate Park Melbourne, FL 32940 www.SoutheastCommercial-FL.com **Carol Bauman** 

# SITE CLOSE UP



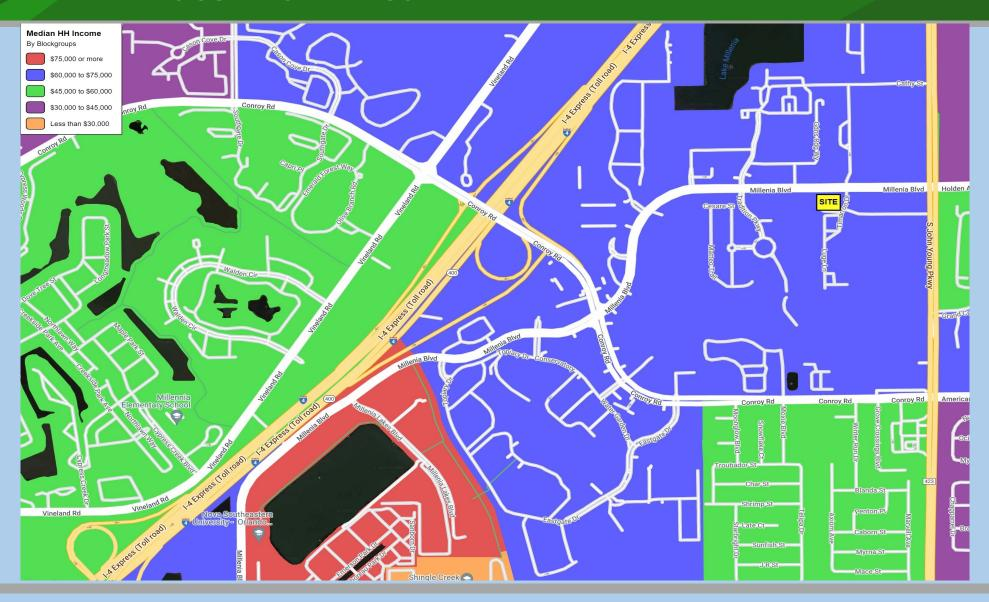


#### Southeast Commercial—FL

1341 Bedford Dr, Suite A Baytree Corporate Park Melbourne, FL 32940 www.SoutheastCommercial-FL.com

#### **Carol Bauman**

## MEDIAN HOUSE HOLD INCOME





#### Southeast Commercial—FL

1341 Bedford Dr, Suite A Baytree Corporate Park Melbourne, FL 32940 www.SoutheastCommercial-FL.com

#### **Carol Bauman**

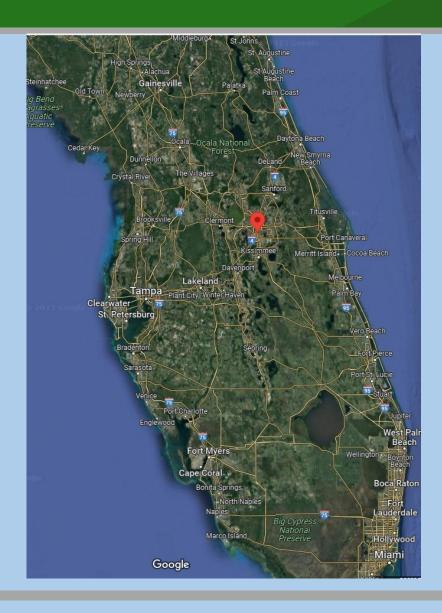
### **COMMUNITY OVERVIEW**

- Orlando Metro Area has now exceeded over 2 million residents.
- 2022 Orlando's \$75.2 billion tourism industry welcomed a record over a 100 million visitors.
- Central Florida has also seen an influx of businesses relocating to the area. Bringing jobs and new residents.

This desirable location is in the "Millenia" trade area. The 450 ac Millenia DRI is a master planned development with 2,000,000 SF of office space, 3,000,000 SF of retail and restaurant space and 1,100 hotel rooms. This site has desirable access from 2 heavily traveled roads.

#### TRAFFIC COUNTS

Millenia Dr -18,550 ADT John Young Pkwy- 53,804 ADT I-4 – 173,976 ADT





Southeast Commercial—FL 1341 Bedford Dr, Suite A Baytree Corporate Park Melbourne, FL 32940 www.SoutheastCommercial-FL.com